# Duckling's Phonics

w/c 11th January



Hi Ducklings! It's me Geofrey Giraffe. I am going to help you with phonics whilst you are at home.

## Monday




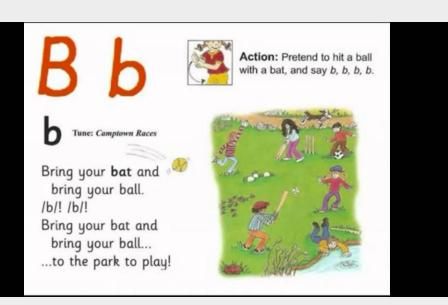


Have a look at the pictures. What sounds do they begin with? What sound do you think we'll be learning this week?











Monday



That's right b.

Can you say the b sound?





## Monday

Can you find 3 things in your house that begin with b?

Ask mummy or daddy to upload you saying the words onto Tapestry.



## Tuesday

Practise phase 2 sounds using the jolly phonics song

https://www.youtube.com/watch?v=jvAY UvQUrGo




# Tuesday

Use your robot arms to segment (sound out) the sounds in these words.



Can you remember what sound we learnt yesterday?







## Tuesday

Practise and apply the b sound playing 'Obb and Bob'

https://www.phonicsplay.co.uk/resources/phase/2/picnic-onpluto



\* Parents please use these details to log in: jan21 home

Please only select the sounds the children have learnt this week.




Hello Ducklings!
Can you read our
tricky word
bricks?

Humpty has joined us today to practise his tricky words!














Our new tricky word is....

Can you say 'I'?

Humpty has joined us today to practise his tricky words!






Can you practise writing I?

Ask mummy or daddy to upload your writing to Tapestry.

Humpty has joined us today to practise his tricky words!






Download the 'Buried Treasure' resource from school website.

Practise reading Tricky Words and High Frequency words. Keep the real words as treasure and put the nonsense words in the bin.

Humpty has joined us today to practise his tricky words!





# Thursday

Today's phonics session is on Tapestry.

Watch Miss Matthews and I on Tapestry. Join in where you can!



Practise phase 2 sounds. How quickly can you say all the sounds.

https://www.phonicsplay.co.uk/resources/phase/2/flashcardsspeed-trials



Which on these pictures start with the 'f' sound?

Can you remember what sound we learnt yesterday?
















Use your robot arms to segment the sounds.

Can you represent the sounds in the phoneme frame? One sound in one box.





Please download and print '3 phoneme frame' from school website.







7

Have a go at this one independently.

Use a sound mat to help you if needed.





Please download and print '3 phoneme frame' from school website.

