

EYFS LEARNING IN COMPUTING

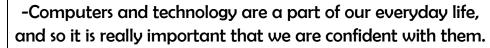
KNOWLEDGE ORGANISER



Overview

Computing

-In Computing, we learn about computers and modern technology, and how we use them.



-Computing is also important because it teaches us to solve problems and come up with new ideas.

Almost all of the early Computing learning can be found in 'Understanding the World', one of the 7 EYFS learning areas.





Understanding the World




Technology in the Classroom

Sub-Area: Technology -When we are in school, technology is all around us! -Explore the items below, and think about:

-What does this do? How does it work? What happens when I press...? What can I use this for?

Laptop Whiteboard Tablet **Electronic Toys** Calculator Camera Bee-Bot Voice Recorder



Technology at Home Sub-Area:

Technology

World

The Seasons -Sub-Area: The

-Technology is also all around us at home! -Using the same questions, explore these devices (safely and with the help of an adult): Phone Television Hoover Music Player DVD Player Thermostat

-The weather changes at different times in the year.

-The four seasons are winter, spring, summer and autumn. It is coldest in the winter and warm in summer.

-We can see different plants and animals in the different seasons.

Understanding the World (cont.)

Hardware - Sub-Area: Technology

-Hardware is the name for the parts of a computer that we can see and touch. Hardware helps us to work computers. Examples of hardware include the mouse, keyboard, memory stick and monitor.



Key Vocabulary

Computer

Technology

Keyboard

Camera

Tov

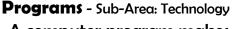
Recording

Mouse

Program

Hardware

Coding



-A computer program makes a computer do different things.

Computer programs give computers instructions.

-Examples include video games, Word, PowerPoint and your internet explorer (e.g. Google).



Recording and Playback Devices - Sub-Area: Technology

-Recording devices capture moments and sounds, which can then be played back. Examples include video cameras and voice recorders.

-Playback devices allow us to hear music after it is played. Examples include CD and DVD players, computers, televisions and smart phones/ tablets.




Basic Codina

-Coding is when we give instructions to a computer to do a task.

-When coding we have to use a language that the computer can understand. This is called code.





-We can use coding to get Beebots to do basic tasks (e.g. move forwards, backwards or to the side).

-We can also use Human Beebots (our friends!) and make up codes for them to follow!

Health and Safety

Make sure an adult is with you when you use technology.

Only adults should handle switches, wires and batteries.

Keep food and drinks away from computers.

Make sure that you are seated properly when using a computer. Make sure that adults can always see your screen.

Do not talk to strangers when online. Keep computers away from table edges.