ANDY GOLDSWORTHY KNOWLEDGE ORGANISER

Biography


-Andy Goldsworthy is a British sculptor (a person who makes sculptures) and photographer.

-He likes to create his sculptures in natural places, using only natural materials.

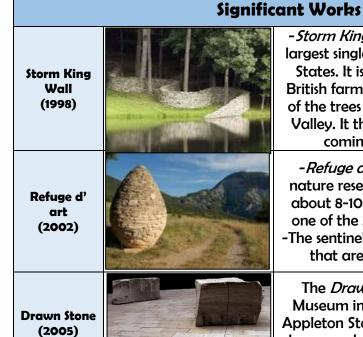
-The materials used in his art often include brightly coloured flowers, icicles, leaves, mud, pinecones, snow, stone, twigs, and thorns.

-He is most well-known for works such as Storm King Wall, Composition VII and Wet feathers/ wrapped around a stone...

-He sometimes uses power tools and help from others. However, most of his sculptures are made using only his own bare hands.



-Goldsworthy was born in 1956 in Cheshire, and grew up around Harrogate, Yorkshire. He now lives and works in Dumfriesshire, Scotland.




- Storm King Wall is Andy Goldsworthy's largest single sculpture. It is in the United States. It is in the style of a traditional British farming wall. It snakes in and out of the trees at sculpture park in Hudson Valley. It then goes into a pond, before coming out at the other side.

-Refuge d'art is a 150 km course in a nature reserve in France. It takes hikers about 8-10 days to do the hike, visiting one of the 3 'sentinels' on a day's walk. -The sentinels are mounds of rough stones that are built into an oval shape.

The Drawn Stone is at the de Young Museum in California. It contains large Appleton Stone from Yorkshire. There is a large crack in the concrete, showing the San Francisco Faultline.

Styles and Techniques

	· ·
	-Sculpture is a type of visual art that operates in three dimensions (unlike 2-D paintings).
Sculpture	-Sculptures used to always be carving into stone, metals, ceramics and wood (statues), but now sculptors use lots of different materials and places.
	-There are now many different styles of sculptures.
	-Earth art is also known as land art or Earthworks.
	-It is an art movement that began in the 1960s and 1970s, mainly taking place in the UK and the USA.
Earth Art	-This type of art uses the materials of the earth for building sculptures. Examples of materials used could be rocks, soils, plants, water, and vegetation.
	-Earth artists take photographs of their work before it decays or disappears.
	Goldsworthy lines to create sculptures that blend with their natural environment.



How do I create sculptures like Goldsworthy?

Step 1: You need to collect your materials. Try to use things that you can find naturally. Don't interrupt nature's process by picking things – use what you can find on the ground, e.g. fallen leaves, fallen petals, sticks, etc.

sculpture - the backing is important!

Step 2: Find the space that

you want to create your

Things you'll need: Natural materials, a bag to hold them in, and your A child's bare hands to build! concentric circle painting.

					Andy Goldsworthy Timeline					
ſ	July 25th, 1956	1969	1974	1975-1978	1982	Mid-1990s	1997-1998	1999	2000	
	Goldsworthy is born in	Begins to spend his	He is accepted as a	He begins to explore the	Marries the sculptor	By this point he	Creates	Creates	Receives an OBE	Finis
	Sale Moor, Cheshire.	weekends working on a	foundation student at	outdoors as an art studio	Judith Gregson, and	has become a	Storm King	Wet	for his services to	Rei
		farm.	Bradford College of Art.	whilst at University.	they move to Scotland.	renowned sculptor.	Wall.	Feathers	art.	



Step 3: Carefully put vour materials in your chosen pattern/ image. Think about what message your creation gives, and how you use colour and materials for effect.

Step 5:

Photograph your finished sculpture! Make sure that you catch it before it decays, or the weather gets it!



Goldsworthv

UK

England

Scotland

Rural

Countryside

Installation

Environmentalist

Sculpture

Earth Art

Storm King Wall

Refuge d'art

Drawn Stone

2002 2005 ishes creating Creates Drawn Stone. Pefuge d'art.

2018 2nd documentary of Goldsworthy released: Leaning into the Wind