Duckling's Phonics

w/c 25th January



Hi Ducklings! It's me Geofrey Giraffe. I am going to help you with phonics whilst you are at home.

Monday

Humpty has joined us to practise his tricky words.



Let's practise our phase 2 tricky words:


https://www.youtube.com/watch?v=Tv MyssfAUx0&list=PLCLKSf1kRDSRP60 Cf-lm0wAr2s7Y1LfkO



Monday


Our new tricky word is go.

Can you say go?




Humpty has joined us to practise his tricky words.






Monday

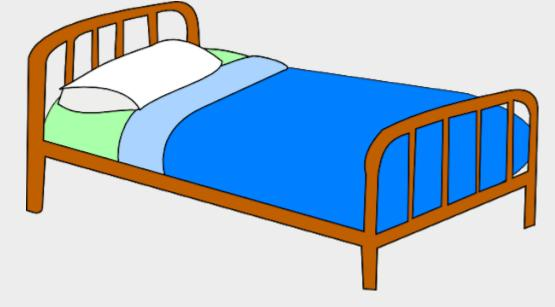
Can you put go into a sentence? Use the picture to help you.



Humpty has joined us to practise his tricky words.







Tuesday

Recap phase 2 sounds playing 'grab a giggling grapheme'

https://www.phonicsplay.co.uk/resources/phase/2/grab-a-giggling-grapheme




* Parents please use these details to log in: jan21

home




Tuesday

A cheeky alien has stolen some of the sounds from these words. Use your phoneme frame to write the words with all the sounds.










Use your robot arms to segment (sound out) the sounds.





Tuesday

Apply all your phase 2 sounds in 'Blast off' phonics game (resource on school website).

Who can read their word fastest and blast off to space!

You will need counters and dice!



Wednesday

Today's phonics session is on Tapestry.

Watch Miss Matthews and I on Tapestry. Join in where you can!



Consolidation activity:

Rhyming odd one out-which picture does not fit in the rhyming string?

(resource on school website)

Thursday

Use your sound cards to practise saying the phase 2 sounds.

Can an adult time you? Who can say them the fastest?



s a t p ck e u r
i n m d h b f fff

g o c k l ll ss

Use your robot arms to segment (sound out) the sounds.



Today we are going to practice applying our phase 2 sounds in sentences.


Match the picture to the sentence. I've done the first one for you.



Thursday







Thursday

Can you match the rest of the sentences with the pictures?

(print resource from school website)



Thursday

https://www.twinkl.co.uk/go/resource/T-GO-08-name-an-alien-phase-2-phonics

Practise your phase 2 sounds by blending sounds to make silly names for the aliens. Enter code to access the game **TF7412**




Can you hear the initial sound?

Say the names of the pictures out loud. What sound do they start with?





























Now can you sort them into 4 lists? Draw the pictures under the correct sound.

h


b

f

l


Let's practise our phase 2 tricky words.

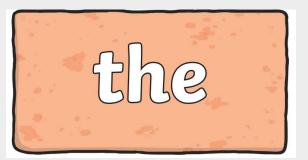
Can you read the bricks?



Humpty has joined us to practise his tricky words.














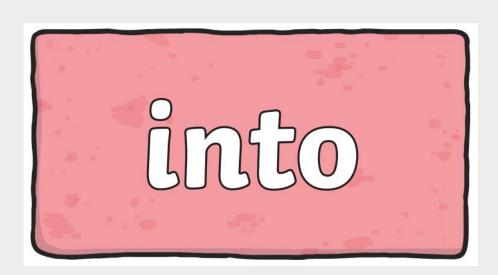
Our new tricky word is into.

Can you say into?




Humpty has joined us to practise his tricky words.





Play tricky word splat.

Print off or make tricky word flashcards.
Using a spatula, fly swat or even a wand,
the adult says the word and you splat it.
Swap over! Can you read the words to your
adult?





Humpty has joined us to practise his tricky words.











the